# Graph-theoretical Models of the Spread and Control of Disease and of Fighting Fires

# Fred Roberts DIMACS, Rutgers University





Image credits:

Ebola: Army Medicine

Forest fire: USFS Region 5

No changes made in any image

### **DIMACS**

Center for Discrete Mathematics & Theoretical Computer Science Founded as a National Science Foundation Science and Technology Center



# Happy 80th Birthday Boris!



## Spread and Control of Disease

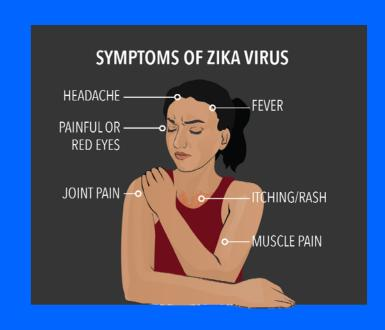


•The spread of COVID-19 is just the latest and most devastating example of a newly emerging disease that threatens not only lives but our economy and our social systems.

Image credit: Wikimedia commons
https://www.youtube.com/watch?v=SBboFVjLQak, 1:10
Chinanews.com/China News Service
Unchanged

### **Spread and Control of Disease**





**Ebola** 

Zika

•Ebola, Zika are other recent examples

Image credits: Wikimedia commons

Ebola treatment unit: CDC Global; Zika: Beth.herlin no changes made

# Mathematical Models of Disease Spread

Mathematical models of infectious diseases go back to Daniel Bernoulli's mathematical analysis of smallpox in 1760.



Smallpox

Image credit:

https://wellcomeimages.org/indexplus/obf\_images/b2/a8/9ca500938fc44f77d4c4e49a4d90.jpg

Mathematical models have become important tools in analyzing the spread and control of infectious diseases, especially when combined with powerful, modern computer methods for analyzing and/or simulating the models. They have played a nontrivial role in the fight against COVID-19.



**Bubonic Plague** 

Credit for both: CDC



**AIDS** 

Great concern about the deliberate introduction of diseases by bioterrorists has led to new challenges for mathematical modelers.



anthrax

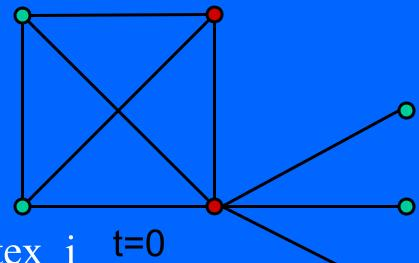
Credit: CDC

# Spread and Control of Disease

- •Modern transportation systems allow for rapid spread of diseases.
- •Diseases are spread through social networks.
- "Contact tracing" is an important part of any strategy to combat outbreaks of infectious diseases, whether naturally occurring or resulting from bioterrorist attacks.
- •I will illustrate the ideas with some fairly simple "toy" models that lead to fascinating graph-theoretical problems.
- •They reflect key themes of this conference and Boris' work: data analysis, optimization, and applications
- •The emphasis is on the graph theory.
- •However, even toy models for spread of disease lead to interesting insights.

# The Model: Moving From State to State

Social Network = Graph Vertices = People Edges = contact



Let  $s_i(t)$  give the state of vertex i t=0 at time t.

Times are discrete: t = 0, 1, 2, ...

# The Model: Moving From State to State

More complex models: SI, SEI, SEIR, etc.



measles

S = susceptible, E = exposed, I = infected, R = recovered (or removed)



**SARS** 

Credit: measles: Wikimedia.org SARS: Medical News Today

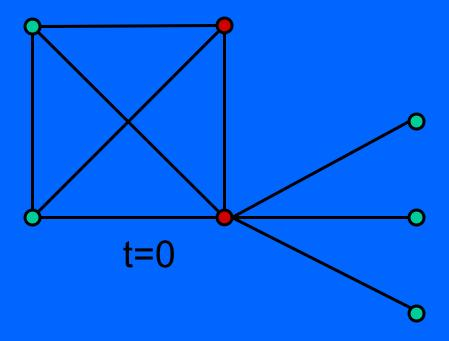
#### **Threshold Processes**

Irreversible k-Threshold Process: You change your state from o to at time t+1 if at least k of your neighbors have state at time t. You never leave state .

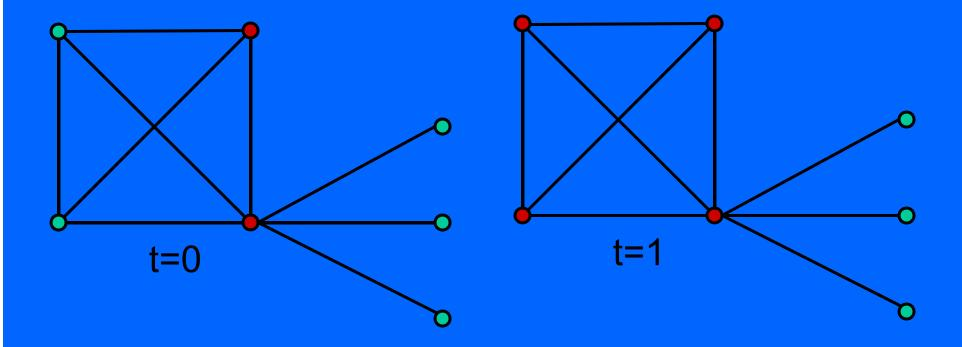
Disease interpretation? Infected if sufficiently many of your neighbors are infected.

Special Case k = 1: Infected if any of your neighbors is infected.

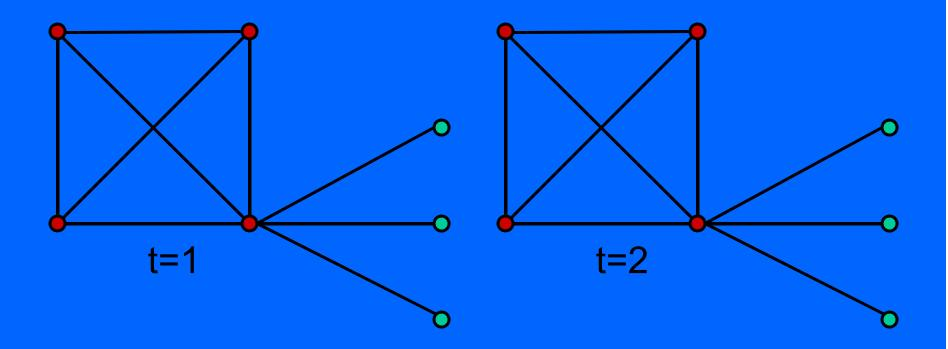
### **Irreversible 2-Threshold Process**



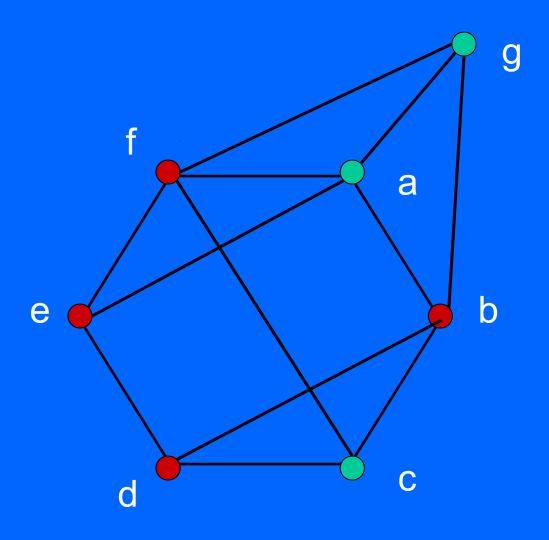
# **Irreversible 2-Threshold Process**



### **Irreversible 2-Threshold Process**

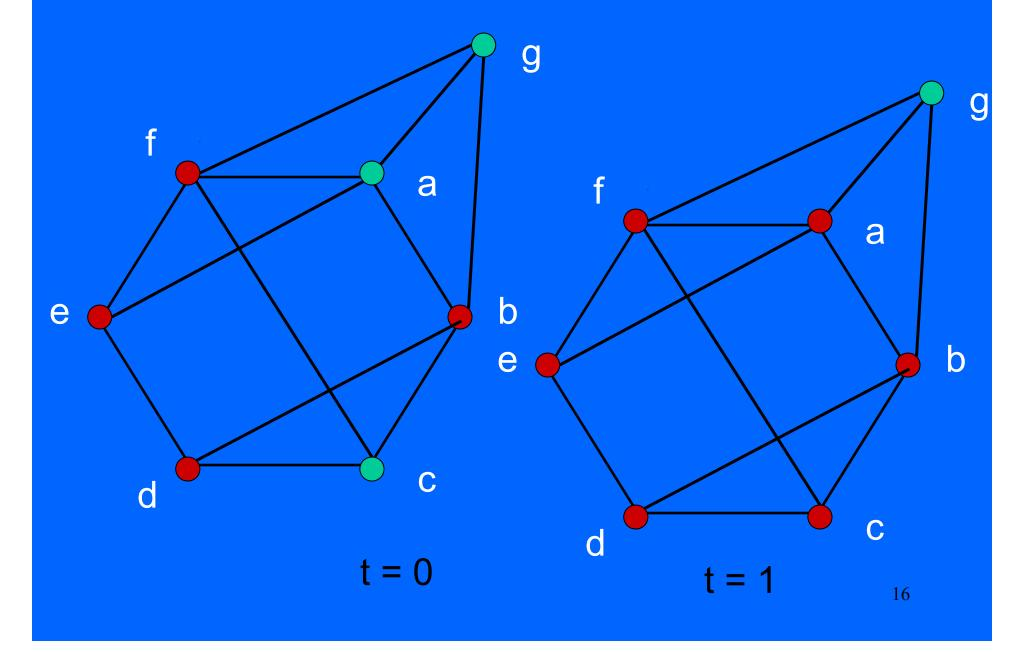


# Irreversible 3-Threshold Process

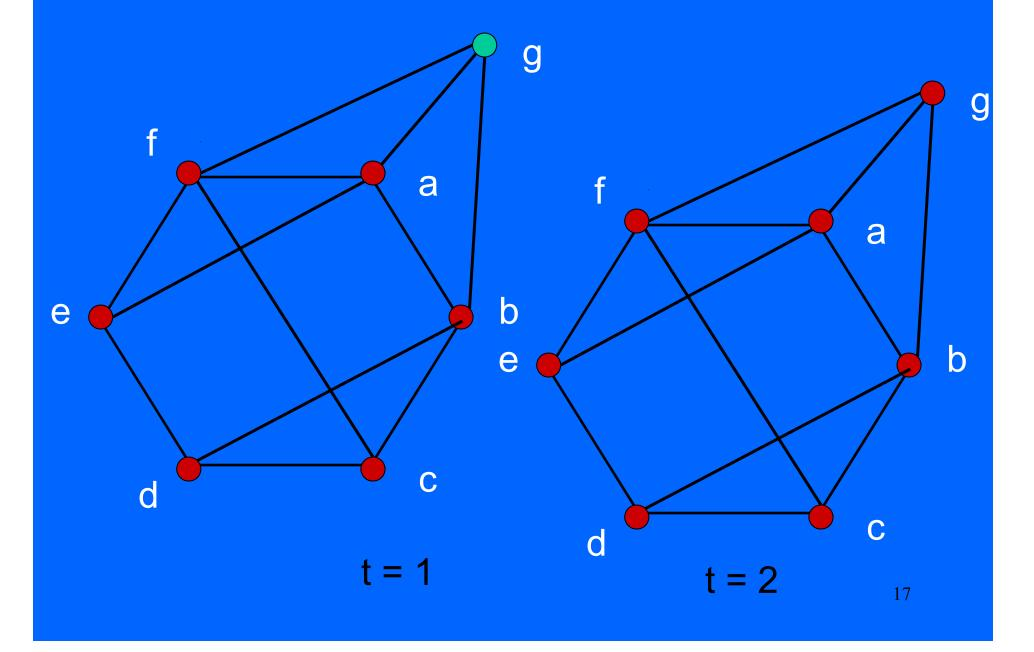


$$t = 0$$

### **Irreversible 3-Threshold Process**



### **Irreversible 3-Threshold Process**



## Complications to Add to Model

- •k = 1, but you only get infected with a certain probability.
- •k could be different for different vertices.
- •You are automatically cured after you are in the infected state for d time periods.
- •A public health authority has the ability to

"vaccinate" a certain number of vertices, making

them immune from infection.



#### The Saturation Problem

Attacker's Problem: Given a graph, what subsets S of the vertices should we plant a disease with so that ultimately the maximum number of people will get it?

Economic interpretation: What set of people do we place a new product with to guarantee "saturation" of the product in the population?

Defender's Problem: Given a graph, what subsets S of the vertices should we vaccinate to guarantee that as few people as possible will be infected?

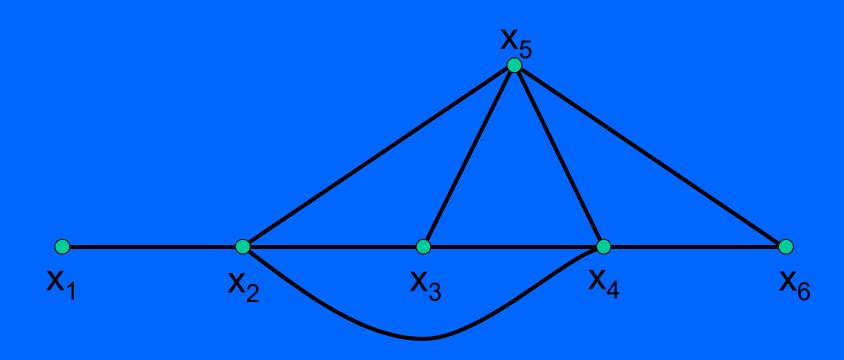
#### **k-Conversion Sets**

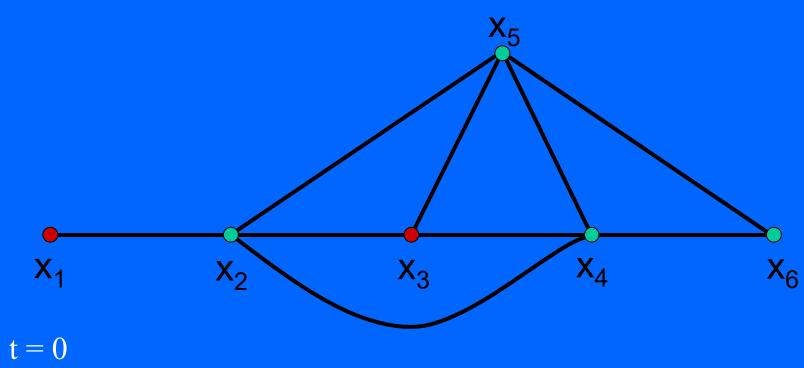
Attacker's Problem: Can we guarantee that ultimately everyone is infected?

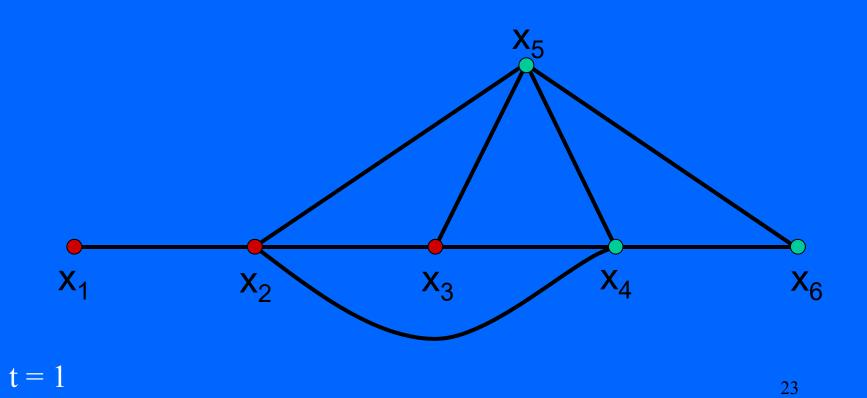
*Irreversible k-Conversion Set*: Subset S of the vertices that can force an irreversible k-threshold process to the situation where every state  $s_i(t) = 0$ 

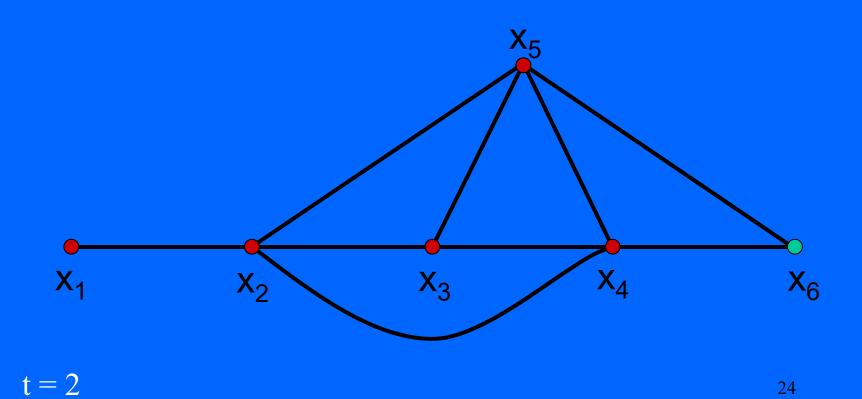
Comment: If we can change back from • to • at least after awhile, we can also consider the Defender's Problem: Can we guarantee that ultimately no one is infected, i.e., all  $s_i(t) = 0$ ? 20

# What is an irreversible 2-conversion set for the following graph?

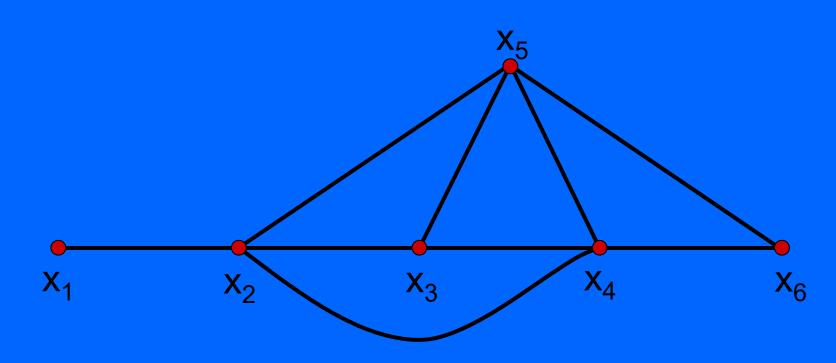








24



t = 3

# How Hard is it to Find out if There is an Irreversible k-Conversion Set of Size at Most p?

#### Problem IRREVERSIBLE k-CONVERSION

**SET**: Given a positive integer p and a graph G, does G have an irreversible k-conversion set of size at most p?

How hard is this problem?

# Difficulty of Finding Irreversible Conversion Sets

#### Problem IRREVERSIBLE k-CONVERSION

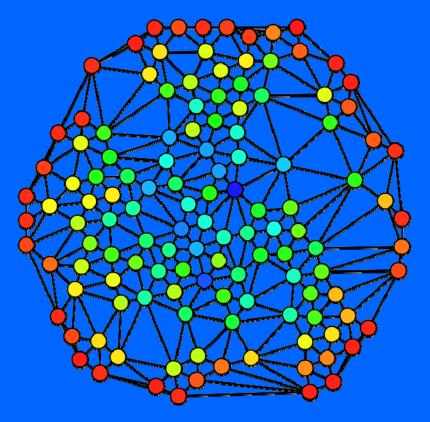
**SET**: Given a positive integer p and a graph G, does G have an irreversible k-conversion set of size at most p?

Theorem (Dreyer): IRREVERSIBLE k-CONVERSION SET is NP-complete for fixed k > 2.

Theorem (Kyncl, Lidicky, Vyskocil):
IRREVERSIBLE k-CONVERSION SET is NPcomplete for k =2 even for graphs of maximum
degree 4.

# Irreversible k-Conversion Sets in Special Graphs

Studied for many special graphs.



# Irreversible k-Conversion Sets in Special Graphs

Studied for many special graphs.

G is *r-regular* if every vertex has degree r. Set of vertices is *independent* if there are no edges.

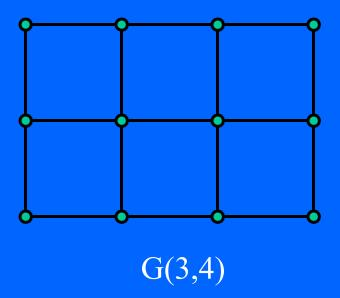
Theorem (Dreyer): Let G = (V,E) be a connected r-regular graph and D be a set of vertices. Then D is an irreversible r-conversion set iff V-D is an independent set.

Note: same r

# Irreversible k-Conversion Sets in Special Graphs

Studied for many special graphs.

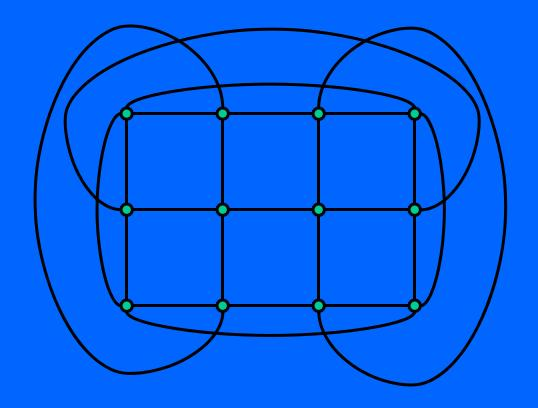
Let G(m,n) be the *rectangular grid graph* with m rows and n columns.



#### **Toroidal Grids**

The *toroidal grid* T(m,n) is obtained from the rectangular grid G(m,n) by adding edges from the first vertex in each row to the last and from the first vertex in each column to the last.

Toroidal grids are easier to deal with than rectangular grids because they form regular graphs: Every vertex has degree 4. Thus, we can make use of the results about regular graphs.



T(3,4)

# Irreversible4-Conversion Sets in Toroidal Grids

Theorem (Dreyer): In a toroidal grid T(m,n), the size of the smallest irreversible 4-conversion set is

-max {n(ceiling[m/2]), m(ceiling[n/2])} m or n odd

mn/2 m, n even

Part of the Proof: Recall that D is an irreversible 4-conversion set in a 4-regular graph iff V-D is independent.

V-D independent means that every edge {u,v} in G has u or v in D. In particular, the ith row must contain at least ceiling[n/2] vertices in D and the ith column at least ceiling[m/2] vertices in D (alternating starting with the end vertex of the row or column).

We must cover all rows and all columns, and so need at least max  $\{n(\text{ceiling}[m/2]), m(\text{ceiling}[n/2])\}$  vertices in an irreversible 4-conversion set.

# Irreversible k-Conversion Sets for Rectangular Grids

Let  $C_k(G)$  be the size of the smallest irreversible k-conversion set in graph G.

Theorem (Dreyer):

$$C_4[G(m,n)] = 2m + 2n - 4 + floor[(m-2)(n-2)/2]$$

<u>Theorem (Flocchini, Lodi, Luccio, Pagli, and Santoro):</u>

$$C_2[G(m,n)] = ceiling([m+n]/2)$$

# Irreversible 3-Conversion Sets for Rectangular Grids

For 3-conversion sets, the best we have are bounds:

<u>Theorem (Flocchini, Lodi, Luccio, Pagli, and Santoro):</u>

[(m-1)(n-1)+1]/3 
$$\square$$
 C<sub>3</sub>[G(m,n)]  $\square$  [(m-1)(n-1)+1]/3 +[3m+2n-3]/4 + 5

Finding the exact value is an open problem.

## Vaccination Strategies

Stephen Hartke and others worked on a different problem:

Defender: can vaccinate v people per time period.

Attacker: can only infect people at the beginning. Irreversible k-threshold model.

What vaccination strategy minimizes number of people infected?

Sometimes called the *firefighter problem*: alternate fire spread and firefighter placement. Usual assumption: k = 1. (We will assume this.)

Variation: The vaccinator and infector alternate turns, having v vaccinations per period and i doses of pathogen per period. What is a good strategy for the vaccinator?

Problem goes back to Bert Hartnell 1995.

# A Survey of Some Results on the Firefighter Problem




Thanks to
Kah Loon Ng
DIMACS


For the animated slides, slightly modified by me





### A Simple Model (k = 1) (v = 3)


			No.		














## Some questions that can be asked (but not necessarily answered!)



- Can the fire be contained?
- How many time steps are required before fire is contained?
- How many firefighters per time step are necessary?
- What fraction of all vertices will be saved (burnt)?
- Does where the fire breaks out matter?
- Fire starting at more than 1 vertex?
- Consider different graphs. Construction of (connected) graphs to minimize damage.
- Complexity/Algorithmic issues

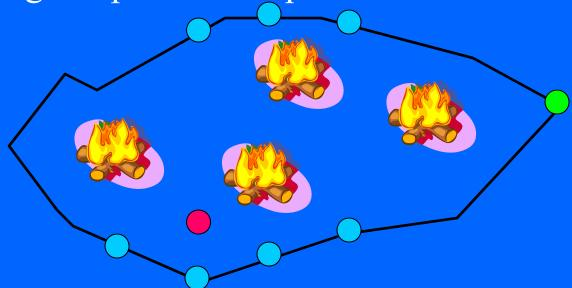




Fire starts at only one vertex:

d = 1: Trivial.

d = 2: Impossible to contain the fire with 1 firefighter per time step




d = 2: Two firefighters per time step needed to contain the

fire.

8 time steps

18 burnt vertices



d = 2: Two firefighters per time step needed to contain the


fire.

8 time steps

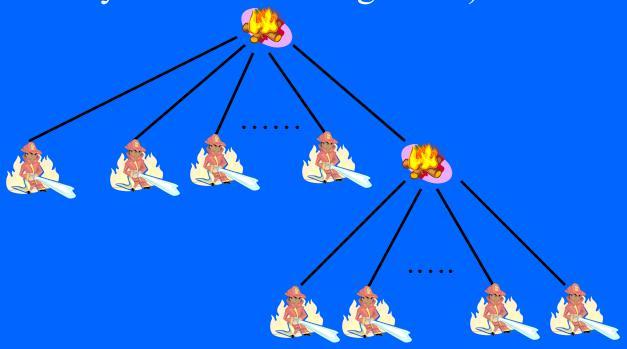
18 burnt vertices

Develin & Hartke: Cannot do better than 18

Wang & Moeller:
Cannot contain
fire in < 8 steps



 $d \ge 3$ : Wang and Moeller: If G is an r-regular graph, r-1 firefighters per time step is always sufficient to contain any fire outbreak (at a single vertex) in G. (r-regular: every vertex has r neighbors.)



 $d \ge 3$ : In  $L_d$ , every vertex has degree 2d.

Thus: 2d-1 firefighters per time step are sufficient to contain any outbreak starting at a single vertex.

Theorem (Develin and Hartke): If  $d \ge 3$ , 2d - 2 firefighters per time step are not enough to contain an outbreak in  $L_d$ .

Thus, 2d - 1 firefighters per time step is the minimum number required to contain an outbreak in  $L_d$  and containment can be attained in 2 time steps.





Fire can start at more than one vertex.

d = 2: Fogarty: Two firefighters per time step are sufficient to contain any outbreak at a finite number of vertices.

 $d \ge 3$ : Hartke: For any  $d \ge 3$  and any positive integer f, f firefighters per time step is not sufficient to contain all finite outbreaks in  $L_d$ . In other words, for  $d \ge 3$  and any positive integer f, there is an outbreak such that f firefighters per time step cannot contain the outbreak.





## The case of a different number of firefighters per time step.

Let f(t) = number firefighters available at time t. Assume f(t) is periodic with period  $p_f$ .

Possible motivations for periodicity:

- •Firefighters arrive in batches.
- •Firefighters need to stay at a vertex for several time periods before redeployment.



## The case of a different number of firefighters per time step.

$$N_f = f(1) + f(2) + ... + f(p_f)$$

$$R_f = N_f/p_f$$

(average number firefighters available per time period)

Theorem (Ng and Raff): If d=2 and f is periodic with period  $p_f \square 1$  and  $R_f > 1.5$ , then an outbreak at any number of vertices can be contained at a finite number of vertices.



## The case of a different number of firefighters per time step.

Conjecture (Develin and Hartke): Suppose that  $f(t)/t^{d-2}$  goes to 0 as t gets large. Then there is some fire on  $L_d$  that cannot be contained by deploying f(t) firefighters at time t.





## Other work has been done on infinite triangular grids and infinite hexagonal grids





#### Assumptions:

- 1. 1 firefighter is deployed per time step
- 2. Fire starts at one vertex

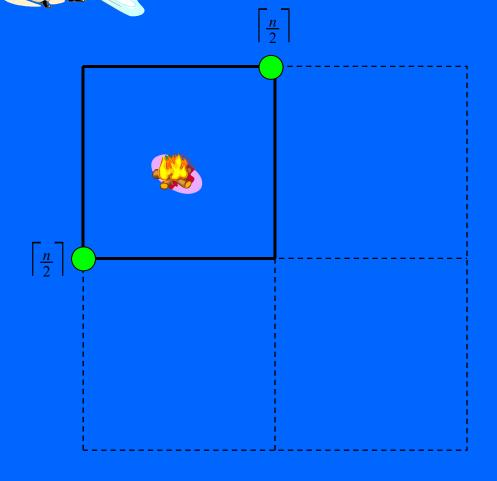
#### Let

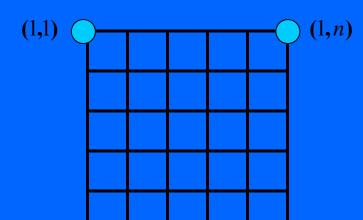
 $\overline{MVS(G, v)}$  = maximum number of vertices that can be saved in G if fire starts at v.



$$G = P_n \times P_n$$

$$G = P_n \times P_n \qquad V(G) = \{(a,b) \mid 1 \le a,b \le n\}$$






$$MVS(P_n \times P_n, (a,b)) \ge n(n-b) - (a-1)(n-a)$$
  $1 \le b \le a \le \left\lceil \frac{n}{2} \right\rceil$ 



$$G = P_n \times P_n$$

$$G = P_n \times P_n$$
  $V(G) = \{(a,b) | 1 \le a,b \le n\}$ 




$$MVS(P_n \times P_n, (a,b)) \ge n(n-b) - (a-1)(n-a)$$
  $1 \le b \le a \le \left| \frac{n}{2} \right|$ 

$$1 \le b \le a \le \left| \frac{n}{2} \right|$$



$$G = P_n \times P_n$$

$$G = P_n \times P_n$$
  $V(G) = \{(a,b) | 1 \le a,b \le n\}$ 



$$MVS(P_n \times P_n, (1,1)) = n(n-1) = n^2 - n$$

### More Realistic Models

Many oversimplifications in both of our models. For instance:

- •What if you stay infected (burning) only a certain number of days?
- •What if you are not necessarily infective for the first few days you are sick?

Chicken pox
Credit: Wikimedia commons,

<u>Øyvind Holmstad</u>

no changes

•What if your threshold k for changes from • to • (uninfected to infected) changes depending upon how long you have been uninfected?

### **More Realistic Models**

Consider an irreversible process in which you stay in the infected state (state •) for d time periods after entering it and then go back to the uninfected state (state •).

Consider an irreversible k-threshold process in which we vaccinate a person in state • once k-1 neighbors are infected (in state •).

Etc. – experiment with a variety of assumptions

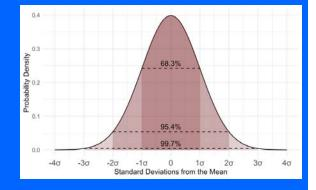


### More Realistic Models

Our models are deterministic. How do probabilities

enter?

•What if you only get infected with a certain probability if you meet an infected person?



Credit: Wikimedia commons, D Wells no changes

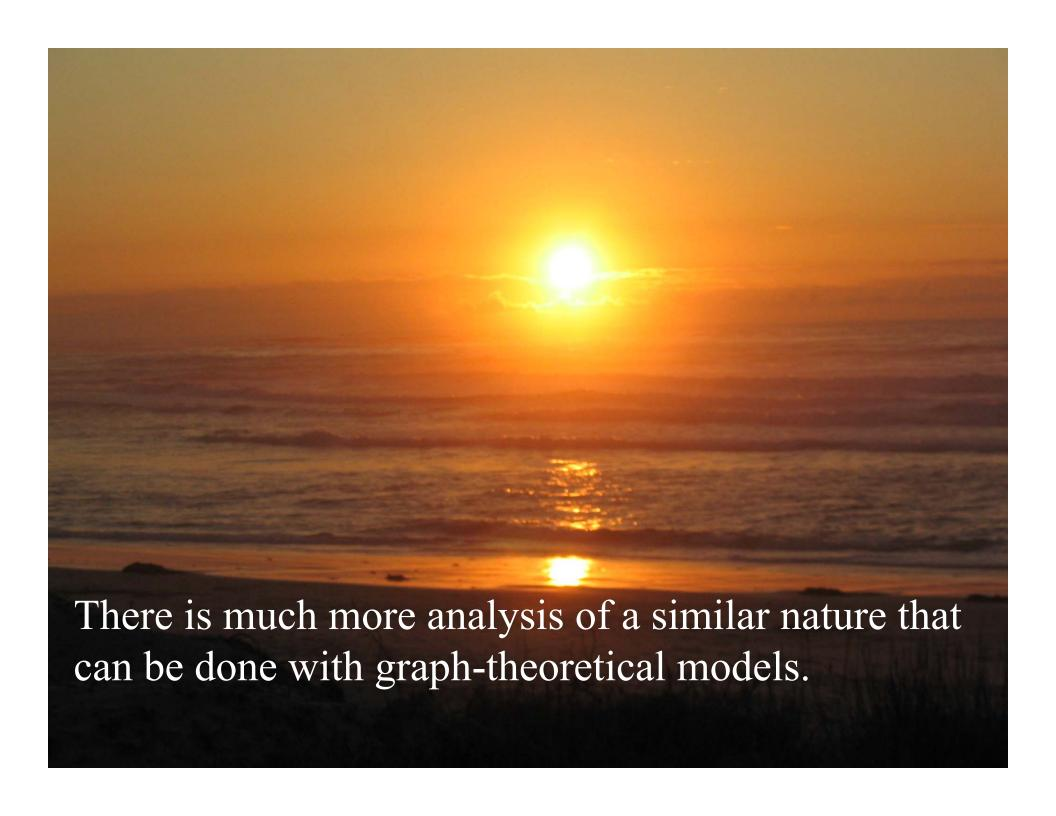
- •What if vaccines only work with a certain probability?
- •What if the amount of time you remain infective exhibits a probability distribution?

## What about Quarantine?

Can you use graphtheoretical models to analyze the effect of different quarantine strategies?

Credit: Wikimedia commons, <u>Tisnec</u> no changes





### Congratulations Boris!!!

Good Health!!!

### Many more successes!!!



